

About Strive HI

Each year, the State of Hawai'i Department of Education reports on performance of the state's public schools. This annual report summarizes progress on the state's achievement of student learning goals of the Board-approved Strategic Plan. This report informs educators, parents, community members and policymakers.

For Strive HI reports about statewide performance, other schools and technical information, visit http://bit.ly/
StriveHISystem.

For more information about the 2023-29 Strategic Plan, visit https://go.hidoe.us/2023-29-Strategic-Plan.

Additional reports about schools are available at http://arch.k12.hi.us or at school's websites.

This report is produced by the State of Hawai'i Department of Education Office of Strategy, Innovation and Performance.

Email: OSIP-Arch@k12.hi.us

Run Date: September 17, 2024

2023-24 Strive HI School Performance Report Alaka'i O Kaua'i Charter School

Our Students

High Needs Subgroup	Number of Students	Percentage
Economically Disadvantaged	62	28%
Special Education		
English Learners		

Major Race/Ethnicities	Number of Students	Percentage
Asian (Excluding Filipino)	13	6%
Black	5	2%
Filipino	4	2%
Hispanic	4	2%
Native Hawaiian	23	10%
Pacific Islander	0	0%
White	167	76%

Our School

Grades	K-7
Enrollment	221
Principal	David Adams
Phone	808-635-5110

Website: https://alakaiokauai.org

Our Story

Alaka'i O Kaua'i Public Charter School, a tuition-free school serving Kindergarten-6th grade on Kaua'i, opened in August 2018. The school's curriculum is built on three core components: Project-Based Learning (PBL), Social Emotional Learning (SEL), and Individualized Learning Plans (ILPs). PBL engages students through hands-on, collaborative projects that foster real-world application of curriculum and develop valuable skills like research, self-discovery, and leadership. SEL focuses on developing emotional intelligence, life skills, and community engagement, recognizing that academic success is only one aspect of a well-rounded education. ILPs personalize learning goals and instruction for each student, emphasizing interest-driven, peer-supported learning with powerful outcomes.

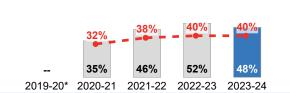
Language Arts Proficiency

Percent of students demonstrating proficiency on statewide language arts assessments.



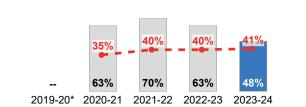
Math Proficiency

Percent of students demonstrating proficiency on statewide mathematics assessments.



Science Proficiency

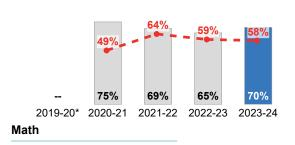
Percent of students demonstrating proficiency on statewide science assessments.

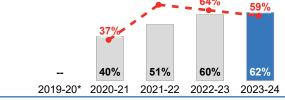


Academic Growth

Percent of students making "typical" or better student growth from prior year (based on pre-pandemic growth on the Smarter Balanced Assessment).

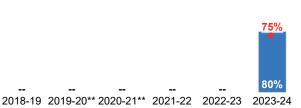
Language Arts





Regular Attendance

Percent of students attending 90% of instructional days.



** Due to the pandemic, 2019-20 attendance is based on the first three quarters and 2020-21 was mostly online. Data is unavailable for charter schools before 2023-24.

On-Time High School Graduation

Percent of students graduating with a high school diploma ontime (i.e., 4 year adjusted cohort graduation rate).

-- Data Not Available

Extended High School Completion#

Percent of students earning a high school diploma, Certificate of Completion, or Community School for Adults Diploma (i.e., GED. HiSET) within 5 years of high school.

-- Data Not Available

Postsecondary Education and Training Immediately After High School

Percent of graduates enrolling in a postsecondary educational institution by the following fall.

-- Data Not Available

-- Data is unavailable, not applicable, or suppressed. * No testing in 2019-20 due to the pandemic #Percentages may not be exact due to rounding.

Equity in Student Learning "

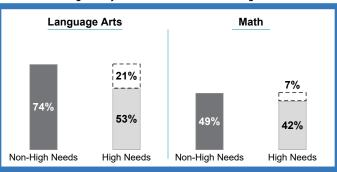
Non-High Needs: Percent of students demonstrating proficiency who are not High Needs.



High Needs: Percent of students demonstrating proficiency who are English Learner, Economically Disadvantaged, and/or Special Education students.



Achievement Gap: Difference in proficiency rates between Non-High Needs and L_I High Needs students.



Strive HI data are also reported by key student characteristics (e.g., High Needs subgroup, major race/ ethnicity).

https://adc.hidoe.us